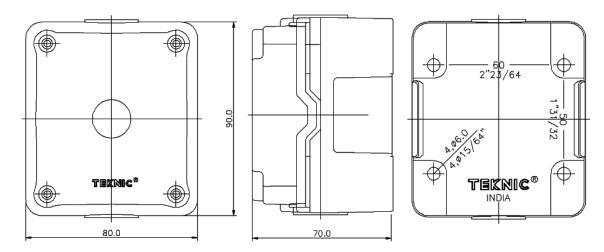


Ø22.5 Control stations & Enclosures Metallic Series Pressure Die Casting Extra Height Characteristics

Dimensions

Note: All dimensions are in mm unless otherwise stated

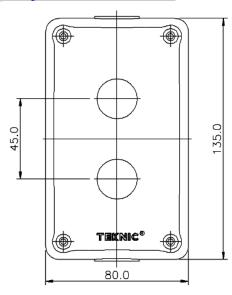
1way

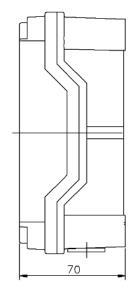


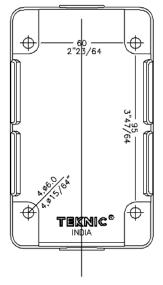
Following variations are available in 1way empty enclosure

Sr. No.	Color of cover	Color of housing	Product code
1	Yellow	Black	7002A10
2	Grey RAL 7032	Black	7001A13

2way







Following variations are available in 2way empty enclosure

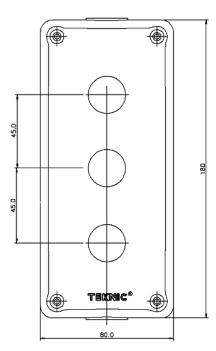
Sr. No.	Color of cover	Color of housing	Product code
1	Yellow	Black	7002C10
2	Grey RAL 7032	Black	7001C13

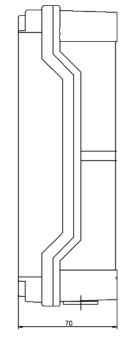


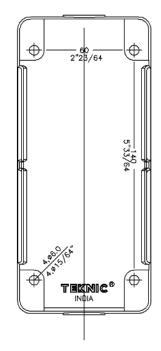
Ø22.5 Control stations & Enclosures Metallic Series Pressure Die Casting Extra Height Characteristics

Dimensions (Contd.)

3way







Following variations are available in 3way empty enclosure

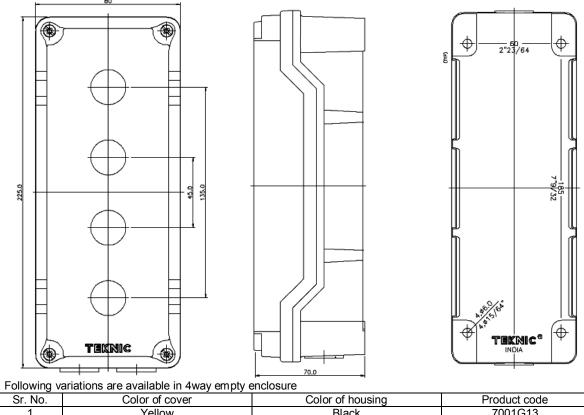
Sr. No.	Color of cover	Color of housing	Product code
1	Yellow	Black	7002E11
2	Grey RAL 7032	Black	7001E13



Ø22.5 Control stations & Enclosures **Metallic Series Pressure Die Casting Extra Height Characteristics**

Dimensions (Contd.)

4way



Sr. No.	Color of cover	Color of housing	Product code
1	Yellow	Black	7001G13
2	Grey RAL 7032	Black	7002G10